





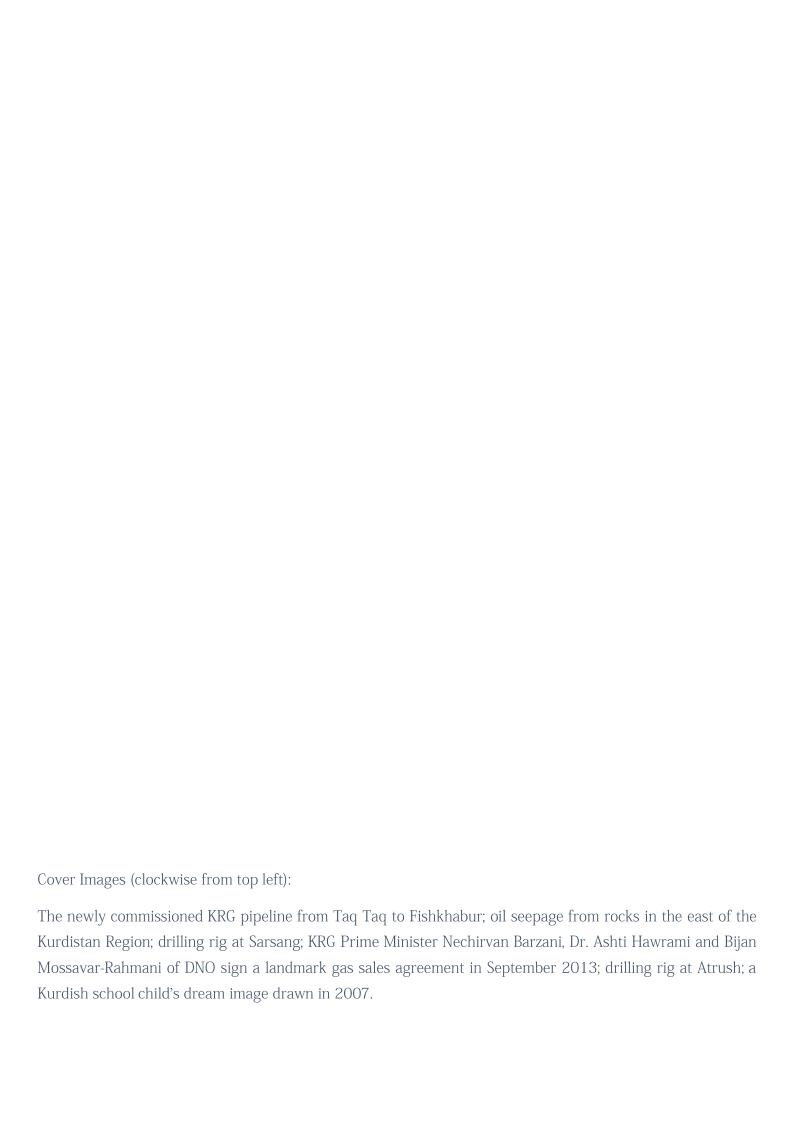






ANNUAL FINANCIAL REPORT 2013





Message from the Minister



Welcome to the detailed and informative Annual Financial Report of the Ministry of Natural Resources (MNR).

This report offers a comprehensive guide to the financial operations of MNR in 2013. It includes revenue figures from crude oil production, local crude oil sales, the selling of refined products, and bonuses and capacity building support derived from the production sharing contracts with international oil companies.

Also detailed are MNR's operational expenditures, including the funding of a significant number of projects managed by the Kurdistan Regional Government (KRG) and by the individual governorates of the Region.

The purchase of diesel, kerosene and benzene for use in the Region's power plants, in local industry and agriculture, and in people's homes are included.

Because it is the first of its kind, the 2013 report also contains comparative earnings and expenditure tables for the six previous years. Nevertheless, for completeness MNR will soon publish separate annual financial reports for each of the years 2007-2012.

In 2007, the Kurdistan Region passed its landmark oil and gas law, which is fully in line with Iraq's permanent federal Constitution of 2005. Since then, MNR has presided over the impressive growth of the oil and gas industry in the Region, generating billions of dollars that have benefitted each and every citizen of the Kurdistan Region and also those of the rest of Iraq.

"Oil and gas have become a key source of our future social, economic and political strength."

As the reader will learn from the information contained in this and subsequent annual reports, the work of MNR plays a key role in underpinning the social and economic welfare of the people of the Kurdistan Region, and has enabled the KRG to make significant contributions to neighbouring provinces in the north of Iraq and to the treasury of the federal government in Baghdad.

The revenues derived so far have been within the limits of the 17% crude oil refining and internal consumption rights of the Region. These revenues have been used to fund the provision of electricity, new hospitals, fresh water units, housing for Anfal victims, schools, universities and roads, and to help diversify the economic base through agriculture and tourism.

Due to the historic misuse of oil and gas revenues by successive regimes in Baghdad, oil was until recently a curse for the people of Kurdistan. Thanks to the progressive energy policies pursued by the KRG since 2007, oil and gas have become a key source of our future social, economic and political strength.

Kurdistan's reserves of natural resources are vital to our goals of economic self-sustainability within a federal Iraq. Our policies will continue to ensure that management of the Region's revenues and economic independence are firmly established and managed locally, as provided for under the federal Constitution.

Dr. Ashti Hawrami Minister of Natural Resources

Contents

"The export of natural gas and oil is our legitimate right"

Dr. Ashti Hawrami, Minister of Natural Resources







02 Executive Summary

2013 Financial Overview

- O3 Beginning Account
 Balance
- 04 Operating P/L Statement
- 05 Gross Revenue
- O7 Domestic Oil
 Consumption Summary
- Operating Costs & Overheads
- 12 Gross P/L Statement
- 13 Allocation of Funds

Annual Financial Summaries

- 17 2007-13 Operating P/L Statement
- 18 2007-13 Gross P/L Statement
- 19 End 2013 Consolidated Balance
- 20 Annual Revenue Summary
- 21 Annual Costs Summary
- 22 Annual P/L Summary

Appendices

- 24 Annex 1: 2007-13
 Governorate Spending
- 25 Annex 2: End 2013
 Balance by Account
- 26 Annex 3: Currency Exchange Rates
- 27 Annex 4: 2007-13 Revenue Breakdown
- 28 Annex 5: 2007-13 Costs Breakdown
- 32 Annex 6: 2007-13 Cash Flow Summary

\$920,221,641

Executive Summary

SUMMARY OF REVENUE 2007-2013

Operating Revenue	\$9,485,934,667
Breakdown of Operating Revenue	
Sales of Crude Oil & Products	\$4,900,053,537
PSC Bonuses	\$3,845,893,693
Other	\$739,987,437
Non-Operating Revenue	\$228,397,194
Gross Revenue	\$9,714,331,861

SUMMARY OF COSTS 2007-2013

Operating Costs & Overheads	\$2,940,527,260
Breakdown Operating Costs & Overheads	
Refining & Logistical Support	\$1,453,415,241
Payments to IOCs	\$899,401,998 (including \$748m for export payments from Baghdad)
Security (Oilfield Protection Force)	\$221,824,369
Other	\$198,451,234
Overheads	\$167,434,418
Funding of Projects	\$5,853,582,960
Breakdown of Funding of Projects	
Buying of Products (Fuel) - directly paid for by MNR	997,086,778
Payments to Ministry of Finance (Fuel)	1,100,000,000
Payments to Ministry of Finance (Other)	1,096,123,973
Payments to Other KRG Ministries	1,381,316,351
Funds directly allocated to projects in Sulaimaniyah	297,678,145
Funds directly allocated to projects in Garmian	357,846,930
Funds directly allocated to projects in Erbil	237,131,206
Funds directly allocated to projects in Dohuk	386,399,576
Gross Costs	\$8,794,110,220

Cash Balance End 2013

2013 Beginning Account Balance

YEAR	GROSS REVENUE (USD)	GROSS COSTS (USD)	P/L (USD)	END YEAR BALANCE (USD)	BEGINNING YEAR BALANCE (USD)
2007	\$29,636,714	\$6,382	\$29,630,331	\$29,630,331	\$0
2008	\$983,229,257	\$238,652,705	\$744,576,552	\$774,206,883	\$29,630,331
2009	\$348,212,912	\$480,333,541	-\$132,120,629	\$642,086,254	\$774,206,883
2010	\$907,012,064	\$490,130,460	\$416,881,605	\$1,058,967,859	\$642,086,254
2011	\$2,204,613,249	\$1,332,780,940	\$871,832,309	\$1,930,800,168	\$1,058,967,859
2012	\$2,353,210,801	\$2,163,894,500	\$189,316,301	\$2,120,116,469	\$1,930,800,168
2013	\$2,888,416,863	\$4,088,311,691	-\$1,199,894,828	\$920,221,641	\$2,120,116,469
TOTAL	\$9,714,331,861	\$8,794,110,220	\$920,221,641		

2007-2013 Beginning & End Year Balances



Balance Carried Forward to 2013

2,120,116,469 USD

2013 Operating Profit/Loss Statement

Total Operational Costs & Overheads

\$872,038,842

(-13.4% on 2012)

Total Operating Revenue

\$2,830,009,352

(+21.2% on 2012)

Total Operating Profit/Loss

\$1,957,970,509

(+47.3% on 2012)

2013 Gross Revenue

Operating Revenue

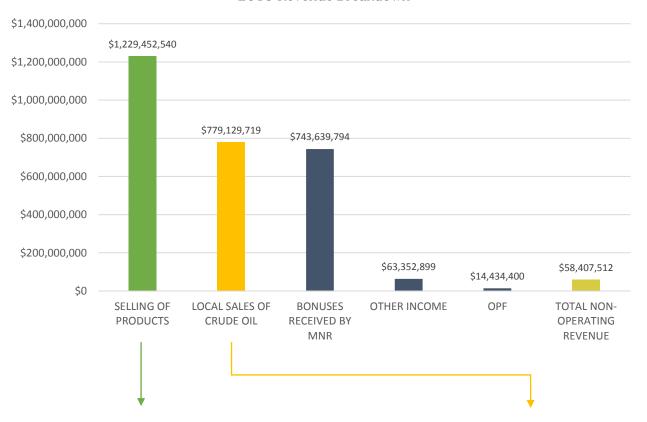
CATEGORY	SUB-CATEGORY		AMOUNT (USD)
LOCAL SALES OF CRUDE OIL	GOVERNMENT SHARE OF BARDA RASH SALES		4,067,969
LOCAL SALES OF CRUDE OIL	GOVERNMENT SHARE OF OTHER FIELDS		9,560,944
LOCAL SALES OF CRUDE OIL	GOVERNMENT SHARE OF SHAIKHAN SALES		6,149,574
LOCAL SALES OF CRUDE OIL	GOVERNMENT SHARE OF TAQ TAQ SALES		275,775,680
LOCAL SALES OF CRUDE OIL	GOVERNMENT SHARE OF TAWKE SALES		469,370,468
LOCAL SALES OF CRUDE OIL	SLUDGE		52,584
LOCAL SALES OF CRUDE OIL	TEST OIL		14,152,500
LOCAL SALES OF CRUDE OIL		SUBTOTAL	779,129,719
SELLING OF PRODUCTS	BENZENE		145,015,815
SELLING OF PRODUCTS	DIESEL		103,446,556
SELLING OF PRODUCTS	FUEL OIL		439,989,019
SELLING OF PRODUCTS	KEROSENE		44,087,768
SELLING OF PRODUCTS	LPG		12,313,221
SELLING OF PRODUCTS	MIXED		145,406,393
SELLING OF PRODUCTS	NAPHTHA		339,193,767
SELLING OF PRODUCTS		SUBTOTAL	1,229,452,540
BONUSES RECEIVED BY MNR	DNO GAS SALES AGREEMENT (PIPELINE PRE-TARIFF FEE)		8,000,000
BONUSES RECEIVED BY MNR	PSC BONUS INCOME		735,639,794
BONUSES RECEIVED BY MNR		SUBTOTAL	743,639,794
OILFIELD PROTECTION FORCE (OPF)	OPF SERVICES REIMBURSEMENT		14,434,400
OPF		SUBTOTAL	14,434,400
OTHER INCOME	PENALTIES		14,475,352
OTHER INCOME	TRUCKING TOLL		48,877,547
OTHER INCOME		SUBTOTAL	63,352,899
TOTAL OPERATING REVENUE			2,830,009,352

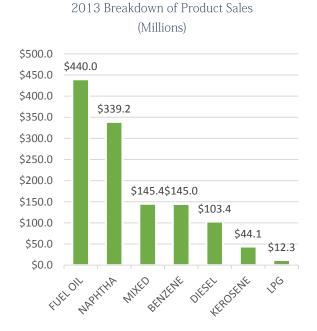
Non-Operating Revenue

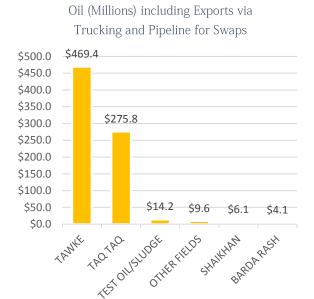
CATEGORY	SUB-CATEGORY	AMOUNT (USD)
BANK INTEREST	INTEREST	4,053,736
GARMIAN DEVELOPMENT COMMITTEE	FOR GARMIAN SPECIAL PROJECTS	50,000,000
MINISTRY OF NATURAL RESOURCES	SALES OF STOCKS AND SHARES	587,847
OTHER INCOME	REFUNDS	3,513,429
OTHER INCOME	SALE OF OIL AND GAS EQUIPMENT	252,500
TOTAL NON-OPERATING REVENUE		58,407,512

TOTAL GROSS REVENUE 2,888,416,863

2013 Revenue Breakdown







2013 Breakdown of Local Sales of Crude

Total gross revenue for 2013

2,888,416,863 USD

Balance carried forward after revenue

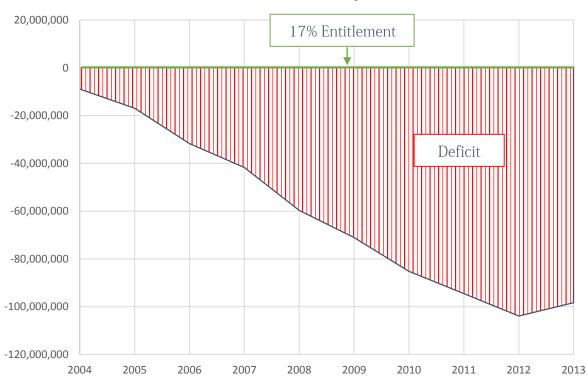
5,009,260,761 USD

2004-2013 Domestic Oil Consumption Summary Part 1

Iraq Domestic Oil Consumption versus KRG Oil Consumption (excluding Contractor Compensation)

Year	Total Consumed in Iraq including KRG (BOE)	Total KRG Consumed including Supplied by MoO (BOE)	KRG 17% Entitlement (BOE)	Difference Between Consumed & Entitled (BOE)
2004	139,942,334	14,929,834	23,790,197	-8,860,363
2005	279,709,696	30,597,196	47,550,648	-16,953,452
2006	432,378,699	41,792,199	73,504,379	-31,712,180
2007	556,837,968	52,918,968	94,662,455	-41,743,486
2008	751,558,720	68,059,720	127,764,982	-59,705,262
2009	943,685,436	89,366,436	160,426,524	-71,060,088
2010	1,170,729,360	113,835,360	199,023,991	-85,188,631
2011	1,422,018,136	147,219,136	241,743,083	-94,523,947
2012	1,685,664,909	182,621,909	286,563,035	-103,941,126
2013	1,986,968,449	239,441,195	337,784,636	-98,343,442

2004-2013 Cumulative Oil Consumption Deficit (BOE)

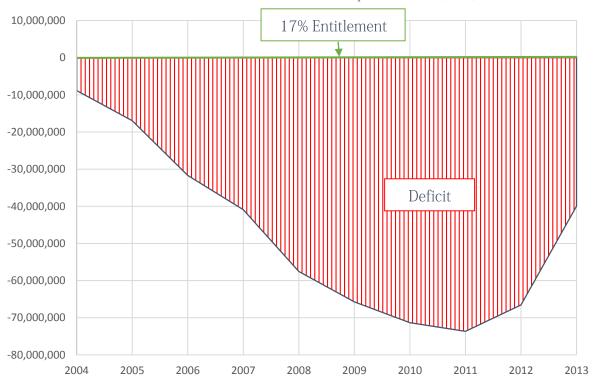


2004-2013 Domestic Oil Consumption Summary Part 2

Iraq Domestic Oil Consumption versus KRG Oil Consumption (including Contractor Compensation)

Year	Total Consumed Iraq including KRG (BOE)	Total KRG Consumption including Supplied by MoO and Contractor's Compensation (BOE)	KRG 17% Entitlement (BOE)	Difference Between Consumed & Entitled (BOE)
2004	139,942,334	14,929,834	23,790,197	-8,860,363
2005	279,709,696	30,597,196	47,550,648	-16,953,452
2006	432,378,699	41,792,199	73,504,379	-31,712,180
2007	557,844,340	53,925,340	94,833,538	-40,908,198
2008	754,159,556	70,660,556	128,207,124	-57,546,569
2009	950,129,816	95,810,816	161,522,069	-65,711,253
2010	1,187,408,699	130,514,699	201,859,479	-71,344,780
2011	1,447,173,673	172,374,673	246,019,524	-73,644,851
2012	1,730,691,732	227,648,732	294,217,594	-66,568,862
2013	2,057,285,486	309,758,231	349,738,533	-39,980,301

2004-2013 Cumulative Oil Consumption Deficit (BOE)



2013 Operating Costs & Overheads

Operating Costs

CATEGORY	SUB-CATEGORY		AMOUNT (USD)
OTHER PAYMENTS TO IOCS	TERMINATION COMPENSATION FOR QARA DAGH PSC		25,000,000
OTHER PAYMENTS TO IOCS		SUBTOTAL	25,000,000
DANA GAS	CASH ADVANCE		672,594
DANA GAS		SUBTOTAL	672,594
LAND COMPENSATION	PRE-PAYMENT ON BEHALF OF EXXON MOBIL		1,250,050
LAND COMPENSATION		SUBTOTAL	1,250,050
OPF	SUBCONTRACTED SECURITY		11,000,010
OPF	OPF SALARIES		68,410,000
OPF	OPF EQUIPMENT		4,942,000
OPF		SUBTOTAL	84,352,010
REFINING COSTS	BAZIAN PROCESSING FEE		205,907,144
REFINING COSTS	KALAK PROCESSING FEE		351,637,166
REFINING COSTS		SUBTOTAL	557,544,310
LOGISTICAL SUPPORT	FUEL STORAGE RENTAL		11,272,785
LOGISTICAL SUPPORT	PRODUCT TRANSPORTATION COSTS		47,089,867
LOGISTICAL SUPPORT		SUBTOTAL	58,362,652
TOTAL OPERATING COSTS			727,181,616

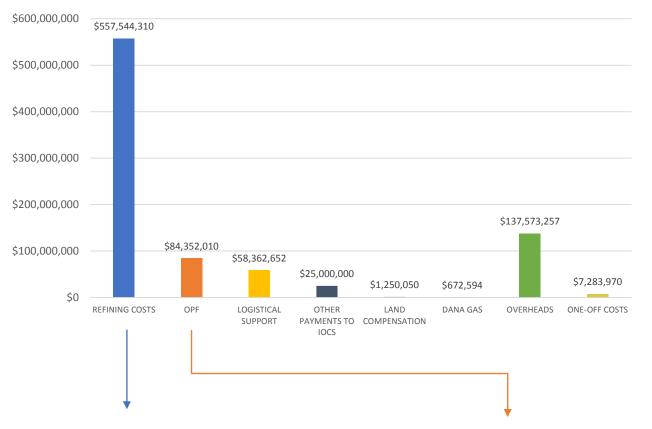
Overheads

CATEGORY	SUB-CATEGORY	AMOUNT (USD)
BANK FEES AND CHARGES	BANK CHARGE	2,058,139
BANK FEES AND CHARGES	2007-2013 CURRENCY EXCHANGE CORRECTION	19,314,745
MINISTRY OF NATURAL RESOURCES	MNR LEGAL AND TECHNICAL ADVISORS	22,300,373
MINISTRY OF NATURAL RESOURCES	NEW MNR OFFICE CONSTRUCTION	93,900,000
TOTAL OVERHEADS		137,573,257

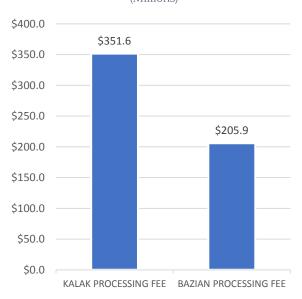
One-Off Costs

CATEGORY	SUB-CTEGORY	
MINISTRY OF MUNICIPALITIES AND TOURISM	PAYMENT FOR OIL CITY LAND ACQUISITION	6,912,894
MINISTRY OF NATURAL RESOURCES	MOBILE LABS PURCHASE	371,076
TOTAL ONE-OFF COSTS		7,283,970

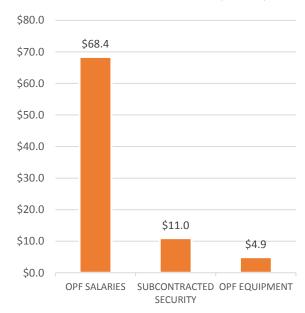
2013 Operating Costs Breakdown (including Overheads & One-off Costs)



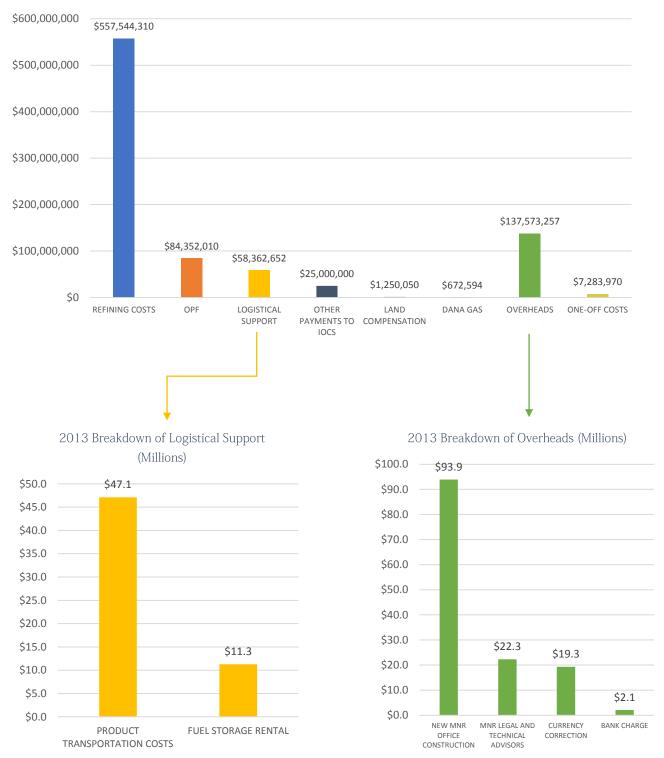
2013 Breakdown of Refining Costs (Millions)



2013 Breakdown of OPF Costs (Millions)







Total operating costs and overheads for 2013

872,038,842 USD

Balance carried forward after costs

2013 Gross Profit/Loss Statement

Total Gross Costs

\$4,088,311,691

(+88.9% on 2012)

Total Gross Revenue

\$2,888,416,863

(+22.7% on 2012)

Gross Profit/Loss

-\$1,199,894,828

(-734% on 2012)

2013 Allocation of Funds to Projects

Funding of Other KRG Ministries

UB-CA	TEGORY	AMOUNT (USD)
EPART	MENT OF COORDINATION AND FOLLOW-UP CONSULTANTS FEE	1,000,000
/IONEY	FOR LOANS (ORGANISATION FOR BRIGHT FUTURES)	5,000,000
UZ KH	URMATU DEVELOPMENT	7,000,000
UNDIN	IG FOR AGRICULTURE PROJECTS	60,000,000
OVIA T	TO ERBIL ROAD	2,000,000
VATER	SYSTEMS FOR SCHOOLS	3,687,973
HAIRS,	/DESKS FOR SCHOOLS	10,000,000
EACHE	R TRAINING INSTITUTE	1,400,000
ENOV/	ATION OF ELECTRICITY NETWORK	30,000,000
EIMBU	JRSEMENT OF FUEL COSTS (INCLUDING DIESEL PROVIDED TO KIRKUK)	1,100,000,000
OMPE	NSATION FOR VICTIMS OF INTERNAL FIGHTING IN THE 1990s	16,949,043
IQUIDI	TY EASING (SUPPORTING OF BANKS)	270,833,333
HALAS	SEMIA AND BRAIN SURGERY PATIENTS	20,000,000
ROVIS	ION OF AMBULANCES	5,904,005
ENOV/	ATION OF HOSPITALS	10,000,000
/IEDICA	AL STORAGE FACILITY	10,000,000
RAININ	NG FOR NURSES	1,008,160
ARIOU	IS PROJECTS (MOH)	9,200,000
MERIC	CAN UNIVERSITY IN DOHUK	30,000,000
MERIC	CAN UNIVERSITY OF SULAIMANIYAH	63,805,190
NIVER	SITY OF SULAIMANIYAH	44,324,416
hD PR	OJECTS FUNDING	6,000,000
ALAHA	ADDIN UNIVERSITY	20,000,000
ASHM	AKH ROAD IN PENJWIN	35,323,802
HANI F	ROSTAM ROAD IN SANGAW	35,000,000
IRKUK	BORDER SECURITY	2,500,000
IA CON	NSULTANCY	1,318,753
ECURI	TY OF CIVIL ACTIVITIES	2,042,275
ROVIS	ION OF FIRE ENGINES	47,277,747
ONSTF	RUCTION OF FIRE STATIONS	18,082,422
IELICOI	PTERS	13,600,000
OCIAL	WORKERS DEPARTMENT (FOR FAMILY ISSUES)	2,000,000
YRIAN	REFUGEES AND OTHER SECURITY RELATED PROJECTS	10,000,000
IRECT	ORATE FOR SECURITY OF CIVIL ACTIVITIES	9,275,342
ROVIS	ION OF VEHICLES	600,000
ARIOU	IS PROJECTS (MOJ)	17,262,405
OUTH	UNEMPLOYMENT CAMPAIGN	2,685,000
	IS PROJECTS (MOL)	4,130,456

TOTAL PAID TO OTHER MINISTRIES		2,145,291,564
MINISTRY OF PESHMERGA	MINISTRY OF PESHMERGA EXPENSES	5,000,000
MINISTRY OF MUNICIPALITIES AND TOURISM	COMPENSATION FOR LAND ACQUISITION	35,000,000
MINISTRY OF MUNICIPALITIES AND TOURISM	FUNDING FOR WATER DIRECTORATES AND GARMIAN PROVINCE	7,569,386
MINISTRY OF MUNICIPALITIES AND TOURISM	FUNDING FOR RENOVATION OF TOURISTIC SITES	5,000,000
MINISTRY OF MUNICIPALITIES AND TOURISM	EFRAZ WATER PROJECT	29,192,540
MINISTRY OF MARTYRS AND ANFAL AFFAIRS	SUPPORT FOR THE FAMILIES OF MARTYRS	91,666,667
MINISTRY OF MARTYRS AND ANFAL AFFAIRS	MARTYR AND ANFAL VICTIMS HOUSING PROJECT	42,652,649

Funding of Governorate Projects

CATEGORY	SUB-CATEGORY		AMOUNT (USD)
DOHUK GOVERNORATE	VARIOUS SMALL PROJECTS IN DOHUK		10,000,000
DOHUK GOVERNORATE	DOHUK WATER PROJECT		12,264,978
DOHUK GOVERNORATE	DOHUK AIRPORT		80,000,000
DOHUK GOVERNORATE	SHINGAL DEVELOPMENT		40,000,000
DOHUK GOVERNORATE		SUBTOTAL	142,264,978
ERBIL GOVERNORATE	PRESIDENCY OFFICE		50,000,000
ERBIL GOVERNORATE	VARIOUS SMALL PROJECTS IN ERBIL		16,929,686
ERBIL GOVERNORATE		SUBTOTAL	66,929,686
GARMIAN PROVINCE	GARMIAN SPECIAL PROJECTS PHASE 2		127,846,930
GARMIAN PROVINCE	GARMIAN SPECIAL PROJECTS PHASE 3		50,000,000
GARMIAN PROVINCE		SUBTOTAL	177,846,930
SULAIMANIYAH GOVERNORATE	VARIOUS SMALL PROJECTS IN SULAIMANIYAH		47,052,145
SULAIMANIYAH GOVERNORATE	HALABJA DEVELOPMENT		50,000,000
SULAIMANIYAH GOVERNORATE		SUBTOTAL	97,052,145
TOTAL SPENDING ON GOVERNORATE PROJECTS			484,093,739

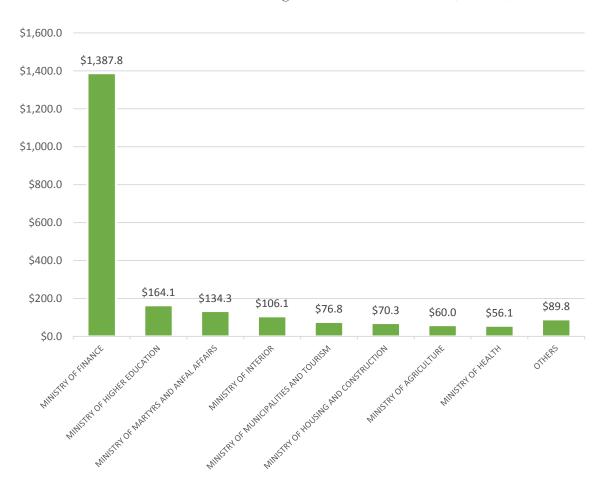
Buying of Products for Internal Consumption

CATEGORY	SUB-CATEGORY	AMOUNT (USD)
BUYING OF PRODUCTS	KEROSENE	164,966,993
BUYING OF PRODUCTS	DIESEL	208,636,829
BUYING OF PRODUCTS	DIESEL (FOR POWER PLANTS)	125,833,333
BUYING OF PRODUCTS	BENZENE	87,450,391
TOTAL SPENDING ON PRODUCTS		586,887,546

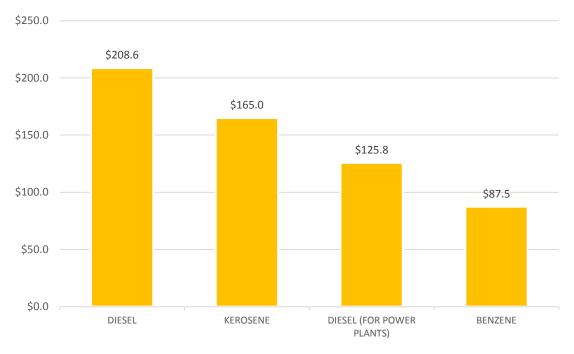
2013 Project Spending Breakdown



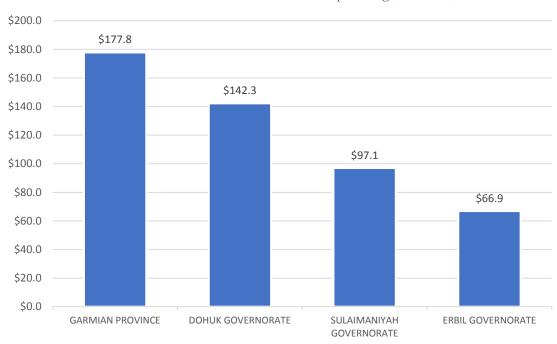
2013 Breakdown of Funding of Other KRG Ministries (Millions)







2013 Breakdown of Governorate Spending (Millions)



Total spending on projects 2013

3,216,272,849 USD

Balance carried forward

920,221,641 USD

2007-13 Operating Profit/Loss Statement

Total Operational Costs & Overheads

\$2,940,527,260

Total Operating Revenue

\$9,485,934,667

Total Operating Profit/Loss

\$6,545,407,407

2007-13 Gross Profit/Loss Statement

Total Gross Costs

\$8,794,110,220

Total Gross Revenue

\$9,714,331,861

Gross Profit/Loss

\$920,221,641

End of 2013 Consolidated Balance

US Dollars (USD)

\$819,767,796

Iraqi Dinars (IQD)

\$43,807,688,064

Euros (EUR)

\$46,681,630

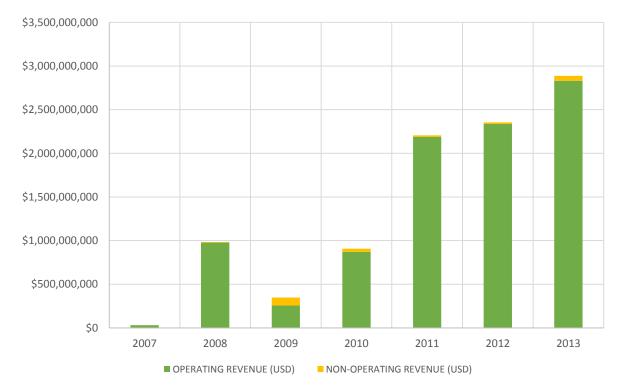
Total Balance in USD Conversion

\$920,221,641

Annual Revenue Summary

YEAR	GROSS REVENUE (USD)	OPERATING REVENUE (USD)	NON-OPERATING REVENUE (USD)
2007	\$29,636,714	\$29,598,419	\$38,294
2008	\$983,229,257	\$977,552,466	\$5,676,791
2009	\$348,212,912	\$256,454,291	\$91,758,621
2010	\$907,012,064	\$869,478,262	\$37,533,802
2011	\$2,204,613,249	\$2,187,287,199	\$17,326,050
2012	\$2,353,210,801	\$2,335,554,678	\$17,656,124
2013	\$2,888,416,863	\$2,830,009,352	\$58,407,512
TOTAL	\$9,714,331,861	\$9,485,934,667	\$228,397,194

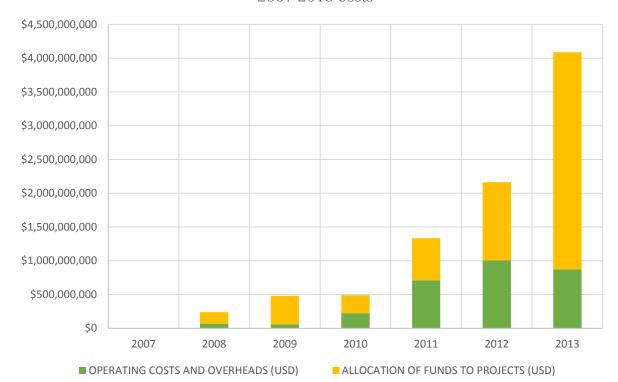
2007-2013 Revenue



Annual Costs Summary

YEAR	GROSS COSTS (USD)	OPERATING COSTS AND OVERHEADS (USD)	ALLOCATION OF FUNDS TO PROJECTS (USD)
2007	\$6,382	\$6,382	\$0
2008	\$238,652,705	\$68,389,527	\$170,263,178
2009	\$480,333,541	\$58,679,045	\$421,654,496
2010	\$490,130,460	\$224,238,531	\$265,891,929
2011	\$1,332,780,940	\$710,507,238	\$622,273,702
2012	\$2,163,894,500	\$1,006,667,694	\$1,157,226,806
2013	\$4,088,311,691	\$872,038,842	\$3,216,272,849
TOTAL	\$8,794,110,220	\$2,940,527,260	\$5,853,582,960

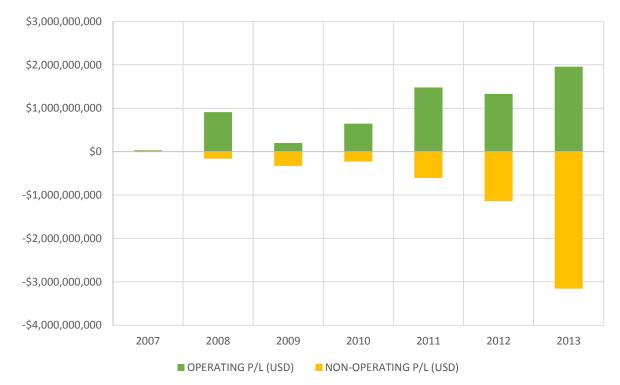
2007-2013 Costs



Annual Profit/Loss Summary

YEAR	GROSS P/L (USD)	OPERATING P/L (USD)	NON-OPERATING P/L (USD)
2007	\$29,630,331	\$29,592,037	\$38,294
2008	\$744,576,552	\$909,162,939	-\$164,586,387
2009	-\$132,120,629	\$197,775,245	-\$329,895,874
2010	\$416,881,605	\$645,239,732	-\$228,358,127
2011	\$871,832,309	\$1,476,779,961	-\$604,947,652
2012	\$189,316,301	\$1,328,886,984	-\$1,139,570,683
2013	-\$1,199,894,828	\$1,957,970,509	-\$3,157,865,337
TOTAL	\$920,221,641	\$6,545,407,407	-\$5,625,185,765

2007-2013 Profit/Loss



Appendices



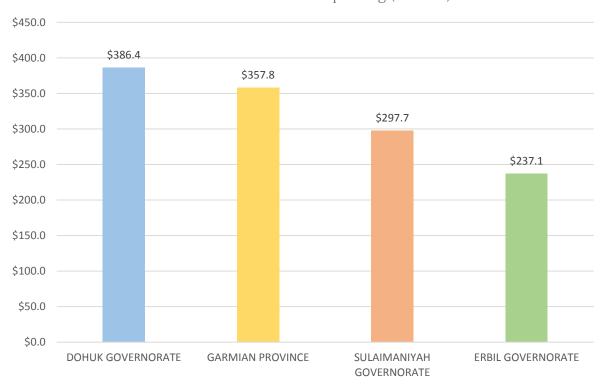




Annex 1: 2007-2013 Governorate Spending

GOVERNORATE OR PROVINCE	AMOUNT (USD)	PERCENTAGE OF TOTAL GOVERNORATE SPEDNING
DOHUK GOVERNORATE	386,399,576	30.2%
GARMIAN PROVINCE	357,846,930	28.0%
SULAIMANIYAH GOVERNORATE	297,678,145	23.3%
ERBIL GOVERNORATE	237,131,206	18.5%
TOTAL	1,279,055,857	

2007-2013 Governorate Spending (Millions)



Annex 2: End of 2013 Balance by Account

	BANK	BRANCH		STATUS	CURRENCY
1	CENTRAL BANK OF KURDISTAN	FEDERAL BANK, ERBIL, KURDISTAN REG	ION-IRAQ	OPEN	IQD
2	CENTRAL BANK OF KURDISTAN	FEDERAL BANK, ERBIL, KURDISTAN REG	ION-IRAQ	OPEN	USD
3	CENTRAL BANK OF KURDISTAN	MINARA BANK, ERBIL KURDISTAN REIO	N-IRAQ	OPEN	USD
4	CENTRAL BANK OF KURDISTAN	FEDERAL BANK, ERBIL, KURDISTAN REG	ION-IRAQ	OPEN	USD
5	CENTRAL BANK OF KURDISTAN	FEDERAL BANK, ERBIL, KURDISTAN REG	ION-IRAQ	OPEN	USD
6	KURDISTAN INTERNATIONAL BANK	MAIN BRANCH, ERBIL, KURDISTAN REG	ION-IRAQ	OPEN	USD
7	KURDISTAN INTERNATIONAL BANK	MAIN BRANCH, ERBIL, KURDISTAN REG	ION-IRAQ	CLOSED	USD
8	KURDISTAN INTERNATIONAL BANK	MAIN BRANCH, ERBIL, KURDISTAN REG	ION-IRAQ	OPEN	USD
9	CENTRAL BANK OF KURDISTAN	FEDERAL BANK, ERBIL, KURDISTAN REG	ION-IRAQ	OPEN	IQD
10	HSBC BANK PLC	8 CANADA SQUARE, LONDON, E14 5HC	ı, UK	CLOSED	USD
11	HSBC BANK PLC	8 CANADA SQUARE, LONDON, E14 5HC	ı, UK	CLOSED	EURO
12	HSBC BANK PLC	8 CANADA SQUARE, LONDON, E14 5HC	ı, UK	CLOSED	GBP
13	HSBC BANK PLC	8 CANADA SQUARE, LONDON, E14 5HC	ı, UK	CLOSED	USD
14	HSBC BANK PLC	8 CANADA SQUARE, LONDON, E14 5HC	ı, UK	CLOSED	KRONE
15	BANK OF SHARJAH	SHARJAH, UAE		OPEN	USD
16	BANK OF SHARJAH	SHARJAH, UAE		OPEN	USD
17	KURDISTAN INTERNATIONAL BANK	MAIN BRANCH, ERBIL, KURDISTAN REG	ION-IRAQ	OPEN	IQD
18	KURDISTAN INTERNATIONAL BANK	MAIN BRANCH, ERBIL, KURDISTAN REG	ION-IRAQ	OPEN	USD
19	KURDISTAN INTERNATIONAL BANK	MAIN BRANCH, ERBIL, KURDISTAN REG	ION-IRAQ	OPEN	EURO
20	KURDISTAN INTERNATIONAL BANK	MAIN BRANCH, ERBIL, KURDISTAN REG	ION-IRAQ	OPEN	GBP
	CREDIT DESCRIPTION	DEBIT DESCRIPTION	END 2013 BALANCE	END 2013	USD BALANCE
1	CREDIT DESCRIPTION SELLING OF PRODUCTS	DEBIT DESCRIPTION BUYING OF PRODUCTS	END 2013 BALANCE 22,605,765,274	END 2013 (
1 2					
	SELLING OF PRODUCTS	BUYING OF PRODUCTS	22,605,765,274	18,838,138	3
2	SELLING OF PRODUCTS SELLING OF PRODUCTS AND CRUDE OIL	BUYING OF PRODUCTS DOWNSTREAM OPERATIONS AND OPF	22,605,765,274 4,640,276	18,838,138 4,640,276	3
2 3	SELLING OF PRODUCTS SELLING OF PRODUCTS AND CRUDE OIL LOCAL SALES OF CRUDE OIL	BUYING OF PRODUCTS DOWNSTREAM OPERATIONS AND OPF FUEL COSTS (MOF)	22,605,765,274 4,640,276 645,123,529	18,838,138 4,640,276 645,123,52	9
2 3 4	SELLING OF PRODUCTS SELLING OF PRODUCTS AND CRUDE OIL LOCAL SALES OF CRUDE OIL NA	BUYING OF PRODUCTS DOWNSTREAM OPERATIONS AND OPF FUEL COSTS (MOF) OPF COSTS	22,605,765,274 4,640,276 645,123,529 689,250	18,838,138 4,640,276 645,123,52 689,250	9
2 3 4 5	SELLING OF PRODUCTS SELLING OF PRODUCTS AND CRUDE OIL LOCAL SALES OF CRUDE OIL NA TRUCKING TOLL	BUYING OF PRODUCTS DOWNSTREAM OPERATIONS AND OPF FUEL COSTS (MOF) OPF COSTS NA	22,605,765,274 4,640,276 645,123,529 689,250 58,155,869	18,838,138 4,640,276 645,123,52 689,250 58,155,869	9
2 3 4 5	SELLING OF PRODUCTS SELLING OF PRODUCTS AND CRUDE OIL LOCAL SALES OF CRUDE OIL NA TRUCKING TOLL OPF REVENUE	BUYING OF PRODUCTS DOWNSTREAM OPERATIONS AND OPF FUEL COSTS (MOF) OPF COSTS NA OPF COSTS	22,605,765,274 4,640,276 645,123,529 689,250 58,155,869 6,238,594	18,838,138 4,640,276 645,123,52 689,250 58,155,869 6,238,594	9
2 3 4 5 6 7	SELLING OF PRODUCTS SELLING OF PRODUCTS AND CRUDE OIL LOCAL SALES OF CRUDE OIL NA TRUCKING TOLL OPF REVENUE MISC	BUYING OF PRODUCTS DOWNSTREAM OPERATIONS AND OPF FUEL COSTS (MOF) OPF COSTS NA OPF COSTS MISC	22,605,765,274 4,640,276 645,123,529 689,250 58,155,869 6,238,594 0	18,838,138 4,640,276 645,123,52 689,250 58,155,869 6,238,594 0	9
2 3 4 5 6 7 8	SELLING OF PRODUCTS SELLING OF PRODUCTS AND CRUDE OIL LOCAL SALES OF CRUDE OIL NA TRUCKING TOLL OPF REVENUE MISC PSC INCOME	BUYING OF PRODUCTS DOWNSTREAM OPERATIONS AND OPF FUEL COSTS (MOF) OPF COSTS NA OPF COSTS MISC PROJECTS	22,605,765,274 4,640,276 645,123,529 689,250 58,155,869 6,238,594 0 11,518,104	18,838,138 4,640,276 645,123,52 689,250 58,155,869 6,238,594 0 11,518,104	9
2 3 4 5 6 7 8	SELLING OF PRODUCTS SELLING OF PRODUCTS AND CRUDE OIL LOCAL SALES OF CRUDE OIL NA TRUCKING TOLL OPF REVENUE MISC PSC INCOME EXPORT REIMBURSEMENT	BUYING OF PRODUCTS DOWNSTREAM OPERATIONS AND OPF FUEL COSTS (MOF) OPF COSTS NA OPF COSTS MISC PROJECTS MAJOR PROJECTS (INCL. PETRODOLLARS)	22,605,765,274 4,640,276 645,123,529 689,250 58,155,869 6,238,594 0 11,518,104 21,201,922,790	18,838,138 4,640,276 645,123,52 689,250 58,155,869 6,238,594 0 11,518,104 17,668,269	9
2 3 4 5 6 7 8 9	SELLING OF PRODUCTS SELLING OF PRODUCTS AND CRUDE OIL LOCAL SALES OF CRUDE OIL NA TRUCKING TOLL OPF REVENUE MISC PSC INCOME EXPORT REIMBURSEMENT PSC INCOME	BUYING OF PRODUCTS DOWNSTREAM OPERATIONS AND OPF FUEL COSTS (MOF) OPF COSTS NA OPF COSTS MISC PROJECTS MAJOR PROJECTS (INCL. PETRODOLLARS) NA	22,605,765,274 4,640,276 645,123,529 689,250 58,155,869 6,238,594 0 11,518,104 21,201,922,790 0	18,838,138 4,640,276 645,123,52 689,250 58,155,869 6,238,594 0 11,518,104 17,668,269	9
2 3 4 5 6 7 8 9 10	SELLING OF PRODUCTS SELLING OF PRODUCTS AND CRUDE OIL LOCAL SALES OF CRUDE OIL NA TRUCKING TOLL OPF REVENUE MISC PSC INCOME EXPORT REIMBURSEMENT PSC INCOME PSC INCOME	BUYING OF PRODUCTS DOWNSTREAM OPERATIONS AND OPF FUEL COSTS (MOF) OPF COSTS NA OPF COSTS MISC PROJECTS MAJOR PROJECTS (INCL. PETRODOLLARS) NA NA	22,605,765,274 4,640,276 645,123,529 689,250 58,155,869 6,238,594 0 11,518,104 21,201,922,790 0	18,838,138 4,640,276 645,123,52 689,250 58,155,869 6,238,594 0 11,518,104 17,668,269 0	9
2 3 4 5 6 7 8 9 10 11 12	SELLING OF PRODUCTS SELLING OF PRODUCTS AND CRUDE OIL LOCAL SALES OF CRUDE OIL NA TRUCKING TOLL OPF REVENUE MISC PSC INCOME EXPORT REIMBURSEMENT PSC INCOME PSC INCOME PSC INCOME	BUYING OF PRODUCTS DOWNSTREAM OPERATIONS AND OPF FUEL COSTS (MOF) OPF COSTS NA OPF COSTS MISC PROJECTS MAJOR PROJECTS (INCL. PETRODOLLARS) NA NA	22,605,765,274 4,640,276 645,123,529 689,250 58,155,869 6,238,594 0 11,518,104 21,201,922,790 0 0	18,838,138 4,640,276 645,123,52 689,250 58,155,869 6,238,594 0 11,518,104 17,668,269 0	9
2 3 4 5 6 7 8 9 10 11 12 13	SELLING OF PRODUCTS SELLING OF PRODUCTS AND CRUDE OIL LOCAL SALES OF CRUDE OIL NA TRUCKING TOLL OPF REVENUE MISC PSC INCOME EXPORT REIMBURSEMENT PSC INCOME PSC INCOME PSC INCOME PSC INCOME	BUYING OF PRODUCTS DOWNSTREAM OPERATIONS AND OPF FUEL COSTS (MOF) OPF COSTS NA OPF COSTS MISC PROJECTS MAJOR PROJECTS (INCL. PETRODOLLARS) NA NA NA NA	22,605,765,274 4,640,276 645,123,529 689,250 58,155,869 6,238,594 0 11,518,104 21,201,922,790 0 0 0	18,838,138 4,640,276 645,123,52 689,250 58,155,869 6,238,594 0 11,518,104 17,668,269 0 0 0	9
2 3 4 5 6 7 8 9 10 11 12 13 14	SELLING OF PRODUCTS SELLING OF PRODUCTS AND CRUDE OIL LOCAL SALES OF CRUDE OIL NA TRUCKING TOLL OPF REVENUE MISC PSC INCOME EXPORT REIMBURSEMENT PSC INCOME PSC INCOME PSC INCOME PSC INCOME NA NA	BUYING OF PRODUCTS DOWNSTREAM OPERATIONS AND OPF FUEL COSTS (MOF) OPF COSTS NA OPF COSTS MISC PROJECTS MAJOR PROJECTS (INCL. PETRODOLLARS) NA NA NA NA NA STOCKS AND SHARES	22,605,765,274 4,640,276 645,123,529 689,250 58,155,869 6,238,594 0 11,518,104 21,201,922,790 0 0 0 0	18,838,138 4,640,276 645,123,52 689,250 58,155,869 6,238,594 0 11,518,104 17,668,269 0 0 0 0	
2 3 4 5 6 7 8 9 10 11 12 13 14 15	SELLING OF PRODUCTS SELLING OF PRODUCTS AND CRUDE OIL LOCAL SALES OF CRUDE OIL NA TRUCKING TOLL OPF REVENUE MISC PSC INCOME EXPORT REIMBURSEMENT PSC INCOME PSC INCOME PSC INCOME NA NA PSC INCOME	BUYING OF PRODUCTS DOWNSTREAM OPERATIONS AND OPF FUEL COSTS (MOF) OPF COSTS NA OPF COSTS MISC PROJECTS MAJOR PROJECTS (INCL. PETRODOLLARS) NA NA NA NA NA NA NA NA NA N	22,605,765,274 4,640,276 645,123,529 689,250 58,155,869 6,238,594 0 11,518,104 21,201,922,790 0 0 0 0 0 2,126,067	18,838,138 4,640,276 645,123,52 689,250 58,155,869 6,238,594 0 11,518,104 17,668,269 0 0 0 0 2,126,067	
2 3 4 5 6 7 8 9 10 11 12 13 14 15 16	SELLING OF PRODUCTS SELLING OF PRODUCTS AND CRUDE OIL LOCAL SALES OF CRUDE OIL NA TRUCKING TOLL OPF REVENUE MISC PSC INCOME EXPORT REIMBURSEMENT PSC INCOME PSC INCOME PSC INCOME NA NA PSC INCOME	BUYING OF PRODUCTS DOWNSTREAM OPERATIONS AND OPF FUEL COSTS (MOF) OPF COSTS NA OPF COSTS MISC PROJECTS MAJOR PROJECTS (INCL. PETRODOLLARS) NA NA NA NA NA NA NA NA NA N	22,605,765,274 4,640,276 645,123,529 689,250 58,155,869 6,238,594 0 11,518,104 21,201,922,790 0 0 0 0 2,126,067 91,276,107	18,838,138 4,640,276 645,123,52 689,250 58,155,869 6,238,594 0 11,518,104 17,668,269 0 0 0 0 2,126,067 91,276,107	
2 3 4 5 6 7 8 9 10 11 12 13 14 15 16 17	SELLING OF PRODUCTS SELLING OF PRODUCTS AND CRUDE OIL LOCAL SALES OF CRUDE OIL NA TRUCKING TOLL OPF REVENUE MISC PSC INCOME EXPORT REIMBURSEMENT PSC INCOME PSC INCOME PSC INCOME NA NA PSC INCOME NA NA	BUYING OF PRODUCTS DOWNSTREAM OPERATIONS AND OPF FUEL COSTS (MOF) OPF COSTS NA OPF COSTS MISC PROJECTS MAJOR PROJECTS (INCL. PETRODOLLARS) NA NA NA NA NA NA NA NA NA N	22,605,765,274 4,640,276 645,123,529 689,250 58,155,869 6,238,594 0 11,518,104 21,201,922,790 0 0 0 0 2,126,067 91,276,107	18,838,138 4,640,276 645,123,52 689,250 58,155,869 6,238,594 0 11,518,104 17,668,269 0 0 0 0 2,126,067 91,276,107	
2 3 4 5 6 7 8 9 10 11 12 13 14 15 16 17 18	SELLING OF PRODUCTS SELLING OF PRODUCTS AND CRUDE OIL LOCAL SALES OF CRUDE OIL NA TRUCKING TOLL OPF REVENUE MISC PSC INCOME EXPORT REIMBURSEMENT PSC INCOME PSC INCOME PSC INCOME NA NA PSC INCOME NA NA NA	BUYING OF PRODUCTS DOWNSTREAM OPERATIONS AND OPF FUEL COSTS (MOF) OPF COSTS NA OPF COSTS MISC PROJECTS MAJOR PROJECTS (INCL. PETRODOLLARS) NA NA NA NA NA NA NA NA NA N	22,605,765,274 4,640,276 645,123,529 689,250 58,155,869 6,238,594 0 11,518,104 21,201,922,790 0 0 0 0 2,126,067 91,276,107 0 0	18,838,138 4,640,276 645,123,52 689,250 58,155,869 6,238,594 0 11,518,104 17,668,269 0 0 0 0 2,126,067 91,276,107 0 0	

Annex 3: Currency Exchange Rates

CURRENCY EXCHANGE	RATE ASSUMED FOR CURRENCY EXCHANGE
USD to IQD	1200
USD to EUR	0.73
USD to GBP	0.6
USD to KRONE	5.44

The above standard exchange rates were used throughout this report. Overall exchange rate correction was applied for reconciliation.

Annex 4: 2007-2013 Revenue Breakdown

CATEGORY	SUB-CATEGORY		AMOUNT (USD)
BANK INTEREST	INTEREST		19,983,882
GARMIAN DEVELOPMENT COMMITTEE	FOR GARMIAN SPECIAL PROJECTS		50,000,000
MINISTRY OF FINANCE	DISTRIBUTION OF FUEL		8,333,333
MINISTRY OF FINANCE	OPF EXPENSES		689,250
MINISTRY OF JUSTICE	REFUND		2,112,182
MINISTRY OF NATURAL RESOURCES	GENEL ENERGY LOAN REPAYMENT		53,865,966
MINISTRY OF NATURAL RESOURCES	SALES OF STOCKS AND SHARES		91,448,787
MINISTRY OF INTERIOR	REFUND FOR PRISON PROJECT		1,362,844
OTHER INCOME	REFUNDS		348,450
OTHER INCOME	SALE OF OIL AND GAS EQUIPMENT		252,500
TOTAL NON-OPERATING REVENUE			228,397,194
LOCAL SALES OF CRUDE OIL	GOVERNMENT SHARE OF BARDA RASH SALES		4,067,969
LOCAL SALES OF CRUDE OIL	GOVERNMENT SHARE OF GARMIAN SALES		25,179,145
LOCAL SALES OF CRUDE OIL	GOVERNMENT SHARE OF OTHER FIELDS		163,561,049
LOCAL SALES OF CRUDE OIL	GOVERNMENT SHARE OF SHAIKHAN SALES		14,745,284
LOCAL SALES OF CRUDE OIL	GOVERNMENT SHARE OF TAQ TAQ SALES		533,212,615
LOCAL SALES OF CRUDE OIL	GOVERNMENT SHARE OF TAWKE SALES		751,412,640
LOCAL SALES OF CRUDE OIL	SLUDGE		442,014
LOCAL SALES OF CRUDE OIL	TEST OIL		14,417,231
LOCAL SALES OF CRUDE OIL		SUBTOTAL	1,507,037,948
MINISTRY OF FINANCE	REIMBURSEMENT OF EXPORT PAYMENTS TO CONTRACTORS		583,333,333
MINISTRY OF FINANCE	REIMBURSEMENT OF PRODUCT SALES		67,637,899
MINISTRY OF FINANCE		SUBTOTAL	650,971,232
BONUSES RECEIVED BY MNR	DNO GAS SALES AGREEMENT (PIPELINE PRE-TARIFF FEE)		8,000,000
BONUSES RECEIVED BY MNR	PSC BONUS INCOME		3,812,893,693
BONUSES RECEIVED BY MNR	THIRD PARTY PAYMENT		25,000,000
BONUSES RECEIVED BY MNR		SUBTOTAL	3,845,893,693
OPF	OPF SERVICES REIMBURSEMENT		14,434,400
OPF		SUBTOTAL	14,434,400
OTHER INCOME	PENALTIES		14,530,887
OTHER INCOME	TRUCKING TOLL		60,050,919
OTHER INCOME		SUBTOTAL	74,581,806
SELLING OF PRODUCTS	BENZENE		330,912,472
SELLING OF PRODUCTS	CONDENSATE		113,078,556
SELLING OF PRODUCTS	DIESEL		258,034,804
SELLING OF PRODUCTS	FUEL OIL		1,230,261,718
SELLING OF PRODUCTS	KEROSENE		178,987,110
SELLING OF PRODUCTS	LPG		39,567,133
SELLING OF PRODUCTS	MIXED		164,400,104
SELLING OF PRODUCTS	NAPHTHA		1,077,773,692
SELLING OF PRODUCTS		SUBTOTAL	3,393,015,589
TOTAL OPERATING REVENUE			9,485,934,667
TOTAL 2007-2013 REVENUE			9,714,331,861

Annex 5: 2007-2013 Costs Breakdown

CATEGORY	SUB-CATEGORY		AMOUNT (USD)
MINISTRY OF NATURAL RESOURCES	GENEL ENERGY LOAN		50,000,000
MINISTRY OF NATURAL RESOURCES	MOBILE LABS PURCHASE		564,766
MINISTRY OF NATURAL RESOURCES	PAYMENT FOR OIL CITY LAND ACQUISITION		6,912,894
MINISTRY OF NATURAL RESOURCES	PURCHASE OF STOCKS AND SHARES		59,122,047
MISCELLANEOUS	MISCELLANEOUS		744,851
MISCELLANEOUS	REFUNDS (OVERPAYMENT)		35,018,294
TOTAL ONE-OFF COSTS			152,362,851
BANK FEES AND CHARGES	BANK CHARGE		7,945,532
BANK FEES AND CHARGES	CURRENCY EXCHANGE CORRECTION		19,314,745
MINISTRY OF NATURAL RESOURCES	MNR LEGAL AND TECHNICAL ADVISORS		38,098,141
MINISTRY OF NATURAL RESOURCES	NEW MNR OFFICE CONSTRUCTION		93,900,000
MINISTRY OF NATURAL RESOURCES	PURCHASE OF HOUSING BUIDLINGS (MNR)		8,176,000
TOTAL OVERHEADS			167,434,418
OTHER PAYMENTS TO IOCS	TERMINATION COMPENSATION FOR QARA DAGH PSC		25,000,000
OTHER PAYMENTS TO IOCS		SUBTOTAL	25,000,000
DANA GAS	CASH ADVANCE		121,563,611
DANA GAS	REIMBURSEMENT OF MONEY PAID TO LPG BOTTLING PLANTS		4,838,387
DANA GAS		SUBTOTAL	126,401,998
EXPORT PAYMENTS TO IOCS	DANA GAS		185,000,000
EXPORT PAYMENTS TO IOCS	DNO		220,000,000
EXPORT PAYMENTS TO IOCS	KAR GROUP		138,000,000
EXPORT PAYMENTS TO IOCS	TTOPCO		205,000,000
EXPORT PAYMENTS TO IOCS		SUBTOTAL	748,000,000
KHURMALA	KHURMALA DEVELOPMENT		43,078,733
KHURMALA		SUBTOTAL	43,078,733
LAND COMPENSATION	PRE-PAYMENT ON BEHALF OF EXXON MOBIL		1,250,050
LAND COMPENSATION	PRE-PAYMENT ON BEHALF OF OTHER IOCS		1,759,600
LAND COMPENSATION		SUBTOTAL	3,009,650
OPF	OPF EQUIPMENT		5,705,782
OPF	OPF SALARIES		202,592,455
OPF	OPF TRAINING		23,880
OPF	SUBCONTRACTED SECURITY		13,502,252
OPF		SUBTOTAL	221,824,369
REFINING COSTS	BAZIAN PROCESSING FEE		469,014,185
REFINING COSTS	KALAK PROCESSING FEE		859,467,241
REFINING COSTS	TAWKE PROCESSING FEE		11,235,924
REFINING COSTS		SUBTOTAL	1,339,717,350
LOGISTICAL SUPPORT	FUEL STORAGE RENTAL		16,972,001
LOGISTICAL SUPPORT	PRODUCT TRANSPORTATION COSTS		96,725,890
LOGISTICAL SUPPORT		SUBTOTAL	113,697,891
TOTAL OPERATING COSTS	(WITHOUT OVERHEADS AND ONE-OFF COSTS)		2,620,729,990

BUYING OF PRODUCTS	BENZENE	158,559,475
BUTING OF PRODUCTS BUYING OF PRODUCTS	DIESEL	
BUYING OF PRODUCTS	DIESEL (FOR POWER PLANTS)	286,260,921 130,428,992
BUTING OF PRODUCTS BUYING OF PRODUCTS	KEROSENE	421,837,390
TOTAL SPENDING ON PRODUCTS	SUBTOTAL	997,086,778
DOHUK GOVERNORATE	DOHUK AIRPORT	80,000,000
DOHUK GOVERNORATE	DOHUK POWER SUPPLY	24,000,000
DOHUK GOVERNORATE	DOHUK WATER PROJECT	154,647,598
DOHUK GOVERNORATE	FUEL SUPPLY FOR DOHUK	27,341,549
DOHUK GOVERNORATE	SHINGAL DEVELOPMENT	40,000,000
DOHUK GOVERNORATE	VARIOUS SMALL PROJECTS IN DOHUK	60,410,429
ERBIL GOVERNORATE	ERBIL CITADEL PROJECT	13,260,340
ERBIL GOVERNORATE	ERBIL PARK PROJECT	5,941,180
ERBIL GOVERNORATE	PRESIDENCY NOMINATED PROJECTS	50,000,000
ERBIL GOVERNORATE	PRESIDENCY OFFICE	65,000,000
ERBIL GOVERNORATE	VARIOUS SMALL PROJECTS IN ERBIL	102,929,686
GARMIAN PROVINCE	GARMIAN SPECIAL PROJECTS	180,000,000
GARMIAN PROVINCE	GARMIAN SPECIAL PROJECTS PHASE 2	127,846,930
GARMIAN PROVINCE	GARMIAN SPECIAL PROJECTS PHASE 3	50,000,000
SULAIMANIYAH GOVERNORATE	AUTHORISED BY DEPUTY PM FOR SULAIMANIYAH	67,000,000
SULAIMANIYAH GOVERNORATE	DIRECT TO SULAIMANIYAH	90,000,000
SULAIMANIYAH GOVERNORATE	HALABJA DEVELOPMENT	50,000,000
SULAIMANIYAH GOVERNORATE	PSC PAYMENTS DIRECT TO SULAIMANIYAH (1)	2,500,000
SULAIMANIYAH GOVERNORATE	UI ENERGY CORPORATION PROJECTS IN SULAIMANIYAH	41,126,000
SULAIMANIYAH GOVERNORATE	VARIOUS SMALL PROJECTS IN SULAIMANIYAH	47,052,145
TOTAL SPENDING ON GOVERNORATE PROJECTS	SUBTOTAL	1,279,055,857
TOTAL SPENDING ON GOVERNORATE PROJECTS COUNCIL OF MINISTERS	ARABIAN MEDIA SUBTOTAL	1,279,055,857 6,700,000
COUNCIL OF MINISTERS	ARABIAN MEDIA	6,700,000
COUNCIL OF MINISTERS COUNCIL OF MINISTERS	ARABIAN MEDIA DEPARTMENT OF COORDINATION AND FOLLOW-UP CONSULTANTS FEE	6,700,000 1,000,000
COUNCIL OF MINISTERS COUNCIL OF MINISTERS COUNCIL OF MINISTERS	ARABIAN MEDIA DEPARTMENT OF COORDINATION AND FOLLOW-UP CONSULTANTS FEE MICROSOFT AGREEMENT	6,700,000 1,000,000 3,413,416
COUNCIL OF MINISTERS COUNCIL OF MINISTERS COUNCIL OF MINISTERS COUNCIL OF MINISTERS	ARABIAN MEDIA DEPARTMENT OF COORDINATION AND FOLLOW-UP CONSULTANTS FEE MICROSOFT AGREEMENT PWC	6,700,000 1,000,000 3,413,416 4,850,000
COUNCIL OF MINISTERS	ARABIAN MEDIA DEPARTMENT OF COORDINATION AND FOLLOW-UP CONSULTANTS FEE MICROSOFT AGREEMENT PWC TUZ KHURMATU DEVELOPMENT	6,700,000 1,000,000 3,413,416 4,850,000 7,000,000
COUNCIL OF MINISTERS MINISTRY OF AGRICULTURE	ARABIAN MEDIA DEPARTMENT OF COORDINATION AND FOLLOW-UP CONSULTANTS FEE MICROSOFT AGREEMENT PWC TUZ KHURMATU DEVELOPMENT FUNDING FOR AGRICULTURE PROJECTS	6,700,000 1,000,000 3,413,416 4,850,000 7,000,000 75,000,000
COUNCIL OF MINISTERS MINISTRY OF AGRICULTURE MINISTRY OF CONSTRUCTION AND HOUSING	ARABIAN MEDIA DEPARTMENT OF COORDINATION AND FOLLOW-UP CONSULTANTS FEE MICROSOFT AGREEMENT PWC TUZ KHURMATU DEVELOPMENT FUNDING FOR AGRICULTURE PROJECTS ROVIA TO ERBIL ROAD	6,700,000 1,000,000 3,413,416 4,850,000 7,000,000 75,000,000 2,000,000
COUNCIL OF MINISTERS MINISTRY OF AGRICULTURE MINISTRY OF CONSTRUCTION AND HOUSING MINISTRY OF EDUCATION	ARABIAN MEDIA DEPARTMENT OF COORDINATION AND FOLLOW-UP CONSULTANTS FEE MICROSOFT AGREEMENT PWC TUZ KHURMATU DEVELOPMENT FUNDING FOR AGRICULTURE PROJECTS ROVIA TO ERBIL ROAD CHAIRS AND DESKS FOR SCHOOLS	6,700,000 1,000,000 3,413,416 4,850,000 7,000,000 75,000,000 2,000,000 10,000,000
COUNCIL OF MINISTERS MINISTRY OF AGRICULTURE MINISTRY OF CONSTRUCTION AND HOUSING MINISTRY OF EDUCATION MINISTRY OF EDUCATION	ARABIAN MEDIA DEPARTMENT OF COORDINATION AND FOLLOW-UP CONSULTANTS FEE MICROSOFT AGREEMENT PWC TUZ KHURMATU DEVELOPMENT FUNDING FOR AGRICULTURE PROJECTS ROVIA TO ERBIL ROAD CHAIRS AND DESKS FOR SCHOOLS TEACHER TRAINING INSTITUTE	6,700,000 1,000,000 3,413,416 4,850,000 7,000,000 75,000,000 2,000,000 10,000,000
COUNCIL OF MINISTERS MINISTRY OF AGRICULTURE MINISTRY OF CONSTRUCTION AND HOUSING MINISTRY OF EDUCATION MINISTRY OF EDUCATION MINISTRY OF EDUCATION	ARABIAN MEDIA DEPARTMENT OF COORDINATION AND FOLLOW-UP CONSULTANTS FEE MICROSOFT AGREEMENT PWC TUZ KHURMATU DEVELOPMENT FUNDING FOR AGRICULTURE PROJECTS ROVIA TO ERBIL ROAD CHAIRS AND DESKS FOR SCHOOLS TEACHER TRAINING INSTITUTE VARIOUS PROJECTS (MOE)	6,700,000 1,000,000 3,413,416 4,850,000 7,000,000 2,000,000 10,000,000 1,400,000 50,000,000
COUNCIL OF MINISTERS MINISTRY OF AGRICULTURE MINISTRY OF CONSTRUCTION AND HOUSING MINISTRY OF EDUCATION MINISTRY OF EDUCATION MINISTRY OF EDUCATION MINISTRY OF EDUCATION	ARABIAN MEDIA DEPARTMENT OF COORDINATION AND FOLLOW-UP CONSULTANTS FEE MICROSOFT AGREEMENT PWC TUZ KHURMATU DEVELOPMENT FUNDING FOR AGRICULTURE PROJECTS ROVIA TO ERBIL ROAD CHAIRS AND DESKS FOR SCHOOLS TEACHER TRAINING INSTITUTE VARIOUS PROJECTS (MOE) WATER SYSTEMS FOR SCHOOLS	6,700,000 1,000,000 3,413,416 4,850,000 7,000,000 75,000,000 2,000,000 10,000,000 1,400,000 50,000,000 3,687,973
COUNCIL OF MINISTERS MINISTRY OF AGRICULTURE MINISTRY OF CONSTRUCTION AND HOUSING MINISTRY OF EDUCATION	ARABIAN MEDIA DEPARTMENT OF COORDINATION AND FOLLOW-UP CONSULTANTS FEE MICROSOFT AGREEMENT PWC TUZ KHURMATU DEVELOPMENT FUNDING FOR AGRICULTURE PROJECTS ROVIA TO ERBIL ROAD CHAIRS AND DESKS FOR SCHOOLS TEACHER TRAINING INSTITUTE VARIOUS PROJECTS (MOE) WATER SYSTEMS FOR SCHOOLS RENOVATION OF ELECTRICITY NETWORK	6,700,000 1,000,000 3,413,416 4,850,000 7,000,000 2,000,000 10,000,000 1,400,000 50,000,000 3,687,973 30,000,000
COUNCIL OF MINISTERS MINISTRY OF AGRICULTURE MINISTRY OF CONSTRUCTION AND HOUSING MINISTRY OF EDUCATION	ARABIAN MEDIA DEPARTMENT OF COORDINATION AND FOLLOW-UP CONSULTANTS FEE MICROSOFT AGREEMENT PWC TUZ KHURMATU DEVELOPMENT FUNDING FOR AGRICULTURE PROJECTS ROVIA TO ERBIL ROAD CHAIRS AND DESKS FOR SCHOOLS TEACHER TRAINING INSTITUTE VARIOUS PROJECTS (MOE) WATER SYSTEMS FOR SCHOOLS RENOVATION OF ELECTRICITY NETWORK COMPENSATION FOR VICTIMS OF INTERNAL FIGHTING IN THE 1990s	6,700,000 1,000,000 3,413,416 4,850,000 7,000,000 2,000,000 10,000,000 1,400,000 50,000,000 3,687,973 30,000,000 16,949,043
COUNCIL OF MINISTERS MINISTRY OF AGRICULTURE MINISTRY OF CONSTRUCTION AND HOUSING MINISTRY OF EDUCATION MINISTRY OF ELECTRICITY MINISTRY OF FINANCE	ARABIAN MEDIA DEPARTMENT OF COORDINATION AND FOLLOW-UP CONSULTANTS FEE MICROSOFT AGREEMENT PWC TUZ KHURMATU DEVELOPMENT FUNDING FOR AGRICULTURE PROJECTS ROVIA TO ERBIL ROAD CHAIRS AND DESKS FOR SCHOOLS TEACHER TRAINING INSTITUTE VARIOUS PROJECTS (MOE) WATER SYSTEMS FOR SCHOOLS RENOVATION OF ELECTRICITY NETWORK COMPENSATION FOR VICTIMS OF INTERNAL FIGHTING IN THE 1990S GOVERNORATE DEVELOPMENT PROJECTS	6,700,000 1,000,000 3,413,416 4,850,000 7,000,000 2,000,000 10,000,000 1,400,000 3,687,973 30,000,000 16,949,043 500,000,000
COUNCIL OF MINISTERS MINISTRY OF AGRICULTURE MINISTRY OF CONSTRUCTION AND HOUSING MINISTRY OF EDUCATION MINISTRY OF FINANCE MINISTRY OF FINANCE MINISTRY OF FINANCE	ARABIAN MEDIA DEPARTMENT OF COORDINATION AND FOLLOW-UP CONSULTANTS FEE MICROSOFT AGREEMENT PWC TUZ KHURMATU DEVELOPMENT FUNDING FOR AGRICULTURE PROJECTS ROVIA TO ERBIL ROAD CHAIRS AND DESKS FOR SCHOOLS TEACHER TRAINING INSTITUTE VARIOUS PROJECTS (MOE) WATER SYSTEMS FOR SCHOOLS RENOVATION OF ELECTRICITY NETWORK COMPENSATION FOR VICTIMS OF INTERNAL FIGHTING IN THE 1990S GOVERNORATE DEVELOPMENT PROJECTS (2)	6,700,000 1,000,000 3,413,416 4,850,000 7,000,000 75,000,000 10,000,000 1,400,000 50,000,000 3,687,973 30,000,000 16,949,043 500,000,000 8,183,306
COUNCIL OF MINISTERS MINISTRY OF AGRICULTURE MINISTRY OF CONSTRUCTION AND HOUSING MINISTRY OF EDUCATION MINISTRY OF FINANCE MINISTRY OF FINANCE MINISTRY OF FINANCE	ARABIAN MEDIA DEPARTMENT OF COORDINATION AND FOLLOW-UP CONSULTANTS FEE MICROSOFT AGREEMENT PWC TUZ KHURMATU DEVELOPMENT FUNDING FOR AGRICULTURE PROJECTS ROVIA TO ERBIL ROAD CHAIRS AND DESKS FOR SCHOOLS TEACHER TRAINING INSTITUTE VARIOUS PROJECTS (MOE) WATER SYSTEMS FOR SCHOOLS RENOVATION OF ELECTRICITY NETWORK COMPENSATION FOR VICTIMS OF INTERNAL FIGHTING IN THE 1990S GOVERNORATE DEVELOPMENT PROJECTS (2) LIQUIDITY EASING (SUPPORTING OF BANKS)	6,700,000 1,000,000 3,413,416 4,850,000 7,000,000 75,000,000 10,000,000 1,400,000 50,000,000 3,687,973 30,000,000 16,949,043 500,000,000 8,183,306 270,833,333
COUNCIL OF MINISTERS MINISTRY OF AGRICULTURE MINISTRY OF CONSTRUCTION AND HOUSING MINISTRY OF EDUCATION MINISTRY OF FINANCE	ARABIAN MEDIA DEPARTMENT OF COORDINATION AND FOLLOW-UP CONSULTANTS FEE MICROSOFT AGREEMENT PWC TUZ KHURMATU DEVELOPMENT FUNDING FOR AGRICULTURE PROJECTS ROVIA TO ERBIL ROAD CHAIRS AND DESKS FOR SCHOOLS TEACHER TRAINING INSTITUTE VARIOUS PROJECTS (MOE) WATER SYSTEMS FOR SCHOOLS RENOVATION OF ELECTRICITY NETWORK COMPENSATION FOR VICTIMS OF INTERNAL FIGHTING IN THE 1990S GOVERNORATE DEVELOPMENT PROJECTS GOVERNORATE DEVELOPMENT PROJECTS (2) LIQUIDITY EASING (SUPPORTING OF BANKS) LOCAL GENERATOR SUBSIDY	6,700,000 1,000,000 3,413,416 4,850,000 7,000,000 75,000,000 10,000,000 1,400,000 50,000,000 3,687,973 30,000,000 16,949,043 500,000,000 8,183,306 270,833,333 16,682,291
COUNCIL OF MINISTERS MINISTRY OF AGRICULTURE MINISTRY OF CONSTRUCTION AND HOUSING MINISTRY OF EDUCATION MINISTRY OF FINANCE	ARABIAN MEDIA DEPARTMENT OF COORDINATION AND FOLLOW-UP CONSULTANTS FEE MICROSOFT AGREEMENT PWC TUZ KHURMATU DEVELOPMENT FUNDING FOR AGRICULTURE PROJECTS ROVIA TO ERBIL ROAD CHAIRS AND DESKS FOR SCHOOLS TEACHER TRAINING INSTITUTE VARIOUS PROJECTS (MOE) WATER SYSTEMS FOR SCHOOLS RENOVATION OF ELECTRICITY NETWORK COMPENSATION FOR VICTIMS OF INTERNAL FIGHTING IN THE 1990S GOVERNORATE DEVELOPMENT PROJECTS GOVERNORATE DEVELOPMENT PROJECTS (2) LIQUIDITY EASING (SUPPORTING OF BANKS) LOCAL GENERATOR SUBSIDY PETRODOLLARS	6,700,000 1,000,000 3,413,416 4,850,000 7,000,000 75,000,000 2,000,000 10,000,000 3,687,973 30,000,000 16,949,043 500,000,000 8,183,306 270,833,333 16,682,291 100,000,000
COUNCIL OF MINISTERS MINISTRY OF AGRICULTURE MINISTRY OF CONSTRUCTION AND HOUSING MINISTRY OF EDUCATION MINISTRY OF EDUCATION MINISTRY OF EDUCATION MINISTRY OF EDUCATION MINISTRY OF ELECTRICITY MINISTRY OF FINANCE	ARABIAN MEDIA DEPARTMENT OF COORDINATION AND FOLLOW-UP CONSULTANTS FEE MICROSOFT AGREEMENT PWC TUZ KHURMATU DEVELOPMENT FUNDING FOR AGRICULTURE PROJECTS ROVIA TO ERBIL ROAD CHAIRS AND DESKS FOR SCHOOLS TEACHER TRAINING INSTITUTE VARIOUS PROJECTS (MOE) WATER SYSTEMS FOR SCHOOLS RENOVATION OF ELECTRICITY NETWORK COMPENSATION FOR VICTIMS OF INTERNAL FIGHTING IN THE 1990S GOVERNORATE DEVELOPMENT PROJECTS (2) LIQUIDITY EASING (SUPPORTING OF BANKS) LOCAL GENERATOR SUBSIDY PETRODOLLARS PRODUCT SALES REVENUE	6,700,000 1,000,000 3,413,416 4,850,000 7,000,000 2,000,000 10,000,000 1,400,000 3,687,973 30,000,000 16,949,043 500,000,000 8,183,306 270,833,333 16,682,291 100,000,000
COUNCIL OF MINISTERS MINISTRY OF AGRICULTURE MINISTRY OF CONSTRUCTION AND HOUSING MINISTRY OF EDUCATION MINISTRY OF FINANCE	ARABIAN MEDIA DEPARTMENT OF COORDINATION AND FOLLOW-UP CONSULTANTS FEE MICROSOFT AGREEMENT PWC TUZ KHURMATU DEVELOPMENT FUNDING FOR AGRICULTURE PROJECTS ROVIA TO ERBIL ROAD CHAIRS AND DESKS FOR SCHOOLS TEACHER TRAINING INSTITUTE VARIOUS PROJECTS (MOE) WATER SYSTEMS FOR SCHOOLS RENOVATION OF ELECTRICITY NETWORK COMPENSATION FOR VICTIMS OF INTERNAL FIGHTING IN THE 1990S GOVERNORATE DEVELOPMENT PROJECTS GOVERNORATE DEVELOPMENT PROJECTS (2) LIQUIDITY EASING (SUPPORTING OF BANKS) LOCAL GENERATOR SUBSIDY PETRODOLLARS PRODUCT SALES REVENUE PURCHASE OF HOUSING BUILDINGS (MOF)	6,700,000 1,000,000 3,413,416 4,850,000 7,000,000 75,000,000 10,000,000 1,400,000 3,687,973 30,000,000 16,949,043 500,000,000 8,183,306 270,833,333 16,682,291 100,000,000 175,000,000 8,476,000

MINISTRY OF HEALTH	PROVISION OF AMBULANCES	5,904,005
MINISTRY OF HEALTH	RENOVATION OF HOSPITALS	10,000,000
MINISTRY OF HEALTH	THALASSEMIA AND BRAIN SURGERY PATIENTS	20,000,000
MINISTRY OF HEALTH	TRAINING FOR NURSES	1,008,160
MINISTRY OF HEALTH	VARIOUS PROJECTS (MOH)	9,200,000
MINISTRY OF HIGHER EDUCATION	AMERICAN UNIVERSITY IN DOHUK	30,000,000
MINISTRY OF HIGHER EDUCATION	AMERICAN UNIVERSITY IN SULAIMANIYAH	88,805,190
MINISTRY OF HIGHER EDUCATION	ERBIL MEDICAL SCHOOL	10,000,000
MINISTRY OF HIGHER EDUCATION	FINANCIAL SUPPORT	6,000,000
MINISTRY OF HIGHER EDUCATION	PhD PROJECTS FUNDING	6,000,000
MINISTRY OF HIGHER EDUCATION	SALAHADDIN UNIVERSITY	20,000,000
MINISTRY OF HIGHER EDUCATION	TECHNICAL EDUCATION DOHUK	5,000,000
MINISTRY OF HIGHER EDUCATION	TECHNICAL EDUCATION ERBIL	5,000,000
MINISTRY OF HIGHER EDUCATION	TECHNICAL EDUCATION SULAIMANIYAH	5,000,000
MINISTRY OF HIGHER EDUCATION	UKH	10,000,000
MINISTRY OF HIGHER EDUCATION	UNIVERSITY OF DOHUK	10,000,000
MINISTRY OF HIGHER EDUCATION	UNIVERSITY OF GARMIAN	15,000,000
MINISTRY OF HIGHER EDUCATION	UNIVERSITY OF HALABJA	15,000,000
MINISTRY OF HIGHER EDUCATION	UNIVERSITY OF KOYA	10,000,000
MINISTRY OF HIGHER EDUCATION	UNIVERSITY OF RAPARIN/RANYA	15,000,000
MINISTRY OF HIGHER EDUCATION	UNIVERSITY OF SALAHADDIN	25,000,000
MINISTRY OF HIGHER EDUCATION	UNIVERSITY OF SORAN	10,000,000
MINISTRY OF HIGHER EDUCATION	UNIVERSITY OF SULAIMANIYAH	54,324,416
MINISTRY OF HIGHER EDUCATION	UNIVERSITY OF ZAKHO	15,000,000
MINISTRY OF HOUSING AND CONSTRUCTION	BASHMAKH ROAD IN PENJWIN	35,323,802
MINISTRY OF HOUSING AND CONSTRUCTION	KHANI ROSTAM ROAD IN SANGAW	35,000,000
MINISTRY OF INTERIOR	CONSTRUCTION OF FIRE STATIONS	18,082,422
MINISTRY OF INTERIOR	DIRECTORATE FOR SECURITY OF CIVIL ACTIVITIES	9,275,342
MINISTRY OF INTERIOR	EIA CONSULTANCY	30,956,920
MINISTRY OF INTERIOR	EIA SECURITY	47,787,396
MINISTRY OF INTERIOR	HELICOPTERS	13,600,000
MINISTRY OF INTERIOR	KIRKUK BORDER SECURITY	2,500,000
MINISTRY OF INTERIOR	PRISON PROJECT	12,977,920
MINISTRY OF INTERIOR	PROVISION OF FIRE ENGINES	47,277,747
MINISTRY OF INTERIOR	SECURITY OF CIVIL ACTIVITIES	2,042,275
MINISTRY OF INTERIOR	SECURITY RELATED PROJECTS	50,000,000
MINISTRY OF INTERIOR	SOCIAL WORKERS DEPARTMENT (FOR FAMILY ISSUES)	2,000,000
MINISTRY OF INTERIOR	SYRIAN REFUGEES AND OTHER SECURITY RELATED PROJECTS	10,000,000
MINISTRY OF JUSTICE	PROVISION OF VEHICLES	600,000
MINISTRY OF JUSTICE	VARIOUS PROJECTS (MOJ)	17,262,405
MINISTRY OF LABOUR AND SOCIAL AFFAIRS	VARIOUS PROJECTS (MOL)	4,130,456
MINISTRY OF LABOUR AND SOCIAL AFFAIRS	YOUTH EMPLOYMENT	10,000,000
MINISTRY OF LABOUR AND SOCIAL AFFAIRS	YOUTH UNEMPLOYMENT CAMPAIGN	2,685,000
MINISTRY OF MARTYRS AND ANFAL AFFAIRS	ANFAL MUSEUM PROJECT	46,228,011
MINISTRY OF MARTYRS AND ANFAL AFFAIRS	MARTYR AND ANFAL VICTIMS HOUSING PROJECT	158,318,967
MINISTRY OF MARTYRS AND ANFAL AFFAIRS	SUPPORT FOR THE FAMILIES OF MARTYRS	91,666,667
MINISTRY OF MUNICIPALITIES AND TOURISM	ADVISORS EXPENSES	1,000,000
MINISTRY OF MUNICIPALITIES AND TOURISM	COMPENSATION FOR LAND ACQUISITION	35,000,000
MINISTRY OF MUNICIPALITIES AND TOURISM	EFRAZ WATER PROJECT	29,192,540

MINISTRY OF MUNICIPALITIES AND TOURISM	FUNDING FOR RENOVATION OF TOURISTIC SITES	5,000,000
MINISTRY OF MUNICIPALITIES AND TOURISM	FUNDING FOR WATER DIRECTORATES AND GARMIAN PROVINCE	7,569,386
MINISTRY OF NATURAL RESOURCES	FUEL OIL SUBSIDY	11,046,868
MINISTRY OF PESHMERGA	MINISTRY OF PESHMERGA EXPENSES	5,000,000
MINISTRY OF YOUTH AND SPORTS	VARIOUS PROJECTS (MOYS)	2,500,000
ORGANISATION FOR BRIGHT FUTURES	MONEY FOR LOANS	5,000,000
SOCIAL PROJECTS	ASSYRIAN CHURCH PROJECT	3,000,000
SOCIAL PROJECTS	CHILDREN'S HOSPITAL PROJECT	216,667
SOCIAL PROJECTS	ERBIL HOSPITAL PROJECT	2,500,000
SOCIAL PROJECTS	FOOTBALL STADIUM PROJECT	2,930,301
SOCIAL PROJECTS	HALABJA CHEMICAL ATTACKS ANNIVERSARY PROJECT	5,000,000
SOCIAL PROJECTS	KURDISH CULTURAL CENTRE-PARIS	1,005,100
SOCIAL PROJECTS	SYRIAN REFUGEES AND OTHER SECURITY PROJECTS	10,000,000
TOTAL FUNDING TO OTHER KRG MINISTRIES	SUBTOTA	AL 3,577,440,324
TOTAL ALLOCATION OF FUNDS TO PROJECTS		5,853,582,960
TOTAL 2007-2013 COSTS		8,794,110,220

Annex 6: 2007-2013 Cash Flow Summary

SUMMARY OF CASH OF FLOW

. 6 12611	
ng Revenue \$9,485,934,667	2007-2013 Operating Revenue
ng Revenue \$228,397,194	2007-2013 Non-Operating Revenue
ss Revenue \$9,714	2007-2013 Gross Revenue
Overheads \$2,940,527,260	2007-2013 Operating Costs & Overheads
of Projects \$5,853,582,960	2007-2013 Funding of Projects
Gross Costs \$8,794	2007-2013 Gross Costs
sh Balance \$920	End 2013 Cash Balance